# PELLE

## **LONG 80 BUBBLE CHANDELIER**

#### Collection:

**Bubble Chandelier** 

#### Design Year:

2013

#### **Dimensions:**

L 80in/203cm x H 17in/43cm x W 26in/66cm

\* Dimensions will vary slightly Also available in 48in, 62in, 96in or custom length

#### Weight:

35-40lbs/15.8-18.1kg

## Specifications (120V):

8x G40 Bulbs (40W) included/ Clear / E26 Medium Screw Base / 200W total / 1500 Lumens total LED Bulbs upon request

#### Specifications (240V):

8x G125 Bulbs (40W) included / Clear / E27 Medium Screw Base / 200W total / 1950 Lumens total LED Bulbs upon request

#### Suspension:

Steel cable or fixed pipe suspension. Please refer to next page for further information.

## Materials:

Machined brass, hand-blown glass globes, decorative cotton or leather coiling

## **Metal Finish Options:**

Standard: Satin Brass, Polished Nickel Upgrades: Brushed Nickel, Antique Brass, Dark Bronze, Black Brass

### **Glass Globe Options:**

Standard: Clear

Upgrades: 24k Gilded, Silver Leaf, hand-painted Strokes

## **Decorative Coiling Options:**

Standard: Natural Cotton Cord Upgrades: White, Natural, Henna, Iris Blue, Dark Brown, Gray, or Black Leather Cord Custom leather colors available upon request.

\* All fixtures are made to order. For finish options or custom requests, please contact our sales team.

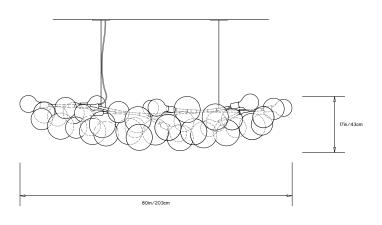
## Made in New York





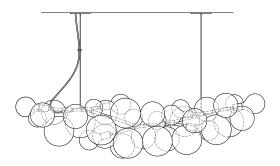


Long 80 pictured with Satin Brass metal finish, hand-painted Strokes globes and Natural Cotton coiling. Configuration 01 suspension.



# PELLE

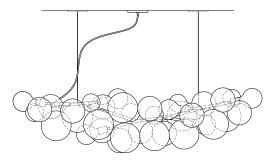
## SUSPENSION OPTIONS Long 62 Example



### Configuration 01:

Adjustable steel cable with coordinated junction box

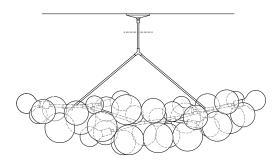
Ships with two 5in/12.7cm white canopies, 6ft/1.8m adjustable cord and cable suspension hardware.



#### Configuration 02:

Adjustable steel cable with centered junction box

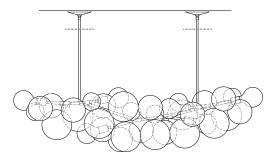
Ships with 5in/12.7cm white canopy, 6ft/1.8m adjustable cord and cable suspension hardware.



## Configuration 03:

Triangular fixed pipe suspension with centered junction box

Ships with 6in/15cm canopy in matching metal finish and 2ft/60cm long stem. Stem can be cut on site. Longer stem lengths available upon request.



# Configuration 04:

Fixed pipe suspension with coordinated junction box

Ships with two 6in/15cm canopies in matching metal finish. Drop height to be specified when ordered.